applied acoustics

underwater technology

Quick Start Guide BPK-101G Battery Pack



Introduction

The BPK-101G is a ruggedized battery pack designed to survive 50m immersion.

The BPK provides a robust 18V DC power bank of primary cells to supply the BCN-101G Mini-pod.

Applications include providing power to pods mounted on streamer head and tail buoys for seismic operations.

Packing List

BPK-101G Battery Pack Fitted with 24 x Alkaline D Cells BPK-101G 4000 3m Interconnect Cable BPK-101G-8000 Quick Start Guide

Specification

Physical:

Length: 600.0mm Diameter: 125.0mm

Weight: 9.0Kgs in air

Environmental:

Survival Depth Rating: 50m

Temperature: 85°C Alkaline D Cell

Limit

Electrical:

Power: 18VD.

12 x D Cell Bank A 12 x D Cell Bank B Fused at 2.0A.

Life: 10 Days*

0

*Subject to battery fitted and fully populated.

Operation

The unit has an ON / OFF switch, for ease of storage and transportation.

Make electrical connections before switching on battery pack.



Ensure PRV is closed before deployment.

Connections to the unit must be lubricated with silicone gel, otherwise corrosion of the connector will occur.



Connections

The BPK-101G is fitted with a 2-way bulkhead MC-BH-2F and will deliver as configured below.

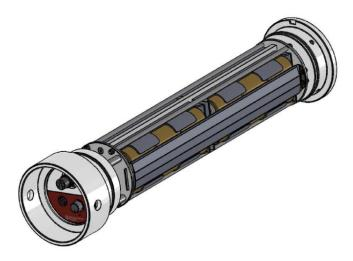
	MC-BH-2F
1	18V DC
2	GND




It is recommended to use industrial quality alkaline D Cells for optimum life.

Battery Servicing / Assembly

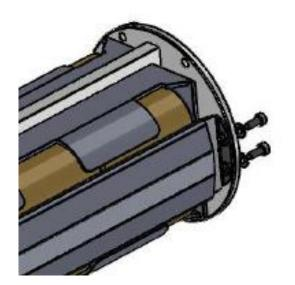
Internal General Arrangement



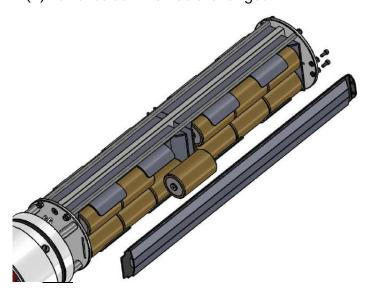
- (1) Remove 4 x Nylon machine screws securing the connector end-cap.
- (2) Remove endcap assembly



(3) Remove battery retaining bars.



(4) Batteries can then be exchanged.



(5) Upon re-assembly ensure outside alignment marks align and O-ring seals are clean / lubricated.



underwater technology

Quick Start Guide Mini-Pod Battery Pack BPK-101G-8000/1

Module Technology Engineering Services Ltd

Phone: +44 (0)1493 416458 Fax: +44 (0)1493 440720

Email: general@modulustechnology.com
Web: www.modulustechnology.com



Modulus Technology Engineering Services Ltd has made every effort to ensure that the information contained in this guide is correct at time of print. However out policy of continual product improvement means that we cannot assume liability for any errors which may occur.

